

How to complete Applicant Volunteer 18+ registration – Republic of Ireland



This guide will cover:

- Preparing to register
- Creating a profile on JustGo
- How to purchase Applicant Volunteer 18+ Membership
- What happens next ...



Before you begin...

- We recommend you:
 - Copy or take a photo of your completed and witnessed ID Validation form
 - The link to download your ID Validation form is included in the registration email you received, or you can access it at Specialolympics.ie/volunteer-forms
 - Have your emergency contact details to hand
 - Take a passport sized, head and shoulders photo of yourself for your Digital (Membership) Pass
 - Prepare the name and contact details of two individuals who will provide a reference for you
 - They must be over 18 years old, resident within the island of Ireland, have a contact number within the island of Ireland, are not a spouse or family member, know you at least 12 months
 - Copy or take a photo of your Sport Ireland or Sport Northern Ireland accredited Safeguarding certificate – if you have one
 - If you do not have Sport Ireland or Sport Northen Ireland accredited Safeguarding, you can sign up for an SOI Safeguarding course at a later stage

Please note: A Sport Ireland or Sport Northern Ireland accredited Safeguarding 1 qualification is required in order to volunteer with Special Olympics Ireland

Copy any relevant sport qualification you may have



When you are ready to proceed ...

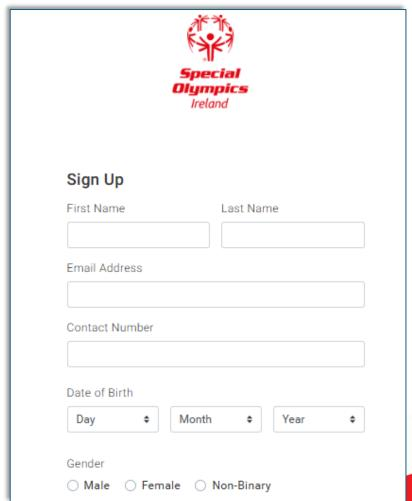
- Click on the link to JustGo in your registration email
- Alternatively, navigate to www.specialolympicsireland.justgo. com
- Click 'Sign Up'





Create your profile

• Enter your personal details



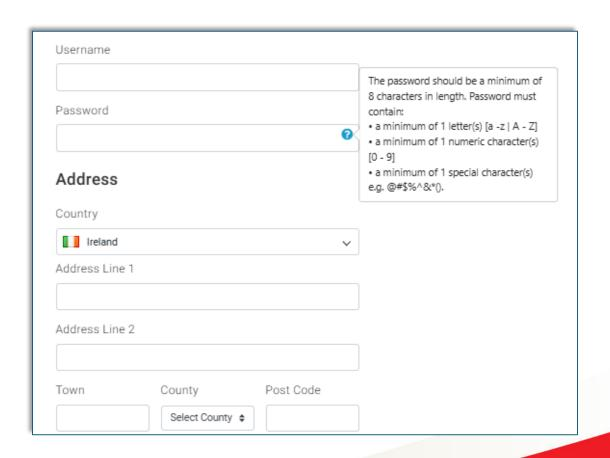


Create your profile

- Create a username
 - JustGo will populate this field with your email address

Create a password

Enter your current address





Create your profile

 Select 'Volunteer' under "In what capacity are you registering with Special Olympics Ireland?"

Select options:

- Volunteer if you are interested in volunteering in a
 Club or at Events
- Athlete if you are joining a SOI Club as an athlete or if you are a parent / guardian registering an athlete on their behalf.
- Special School / Service Staff if you are an employee or acting on behalf of School or Service that runs Special Olympics Programme
- Inclusive Club Member member of an inclusive club registered with Special Olympics Ireland

In what capacity are you registering with Special Olympics Ireland?



 Choose 'Club', 'Event' or 'Both' under "Are you interested in volunteering for a Club or an Event?"

• If you choose '**Event**', skip to the slide titled 'Corporate Volunteer'



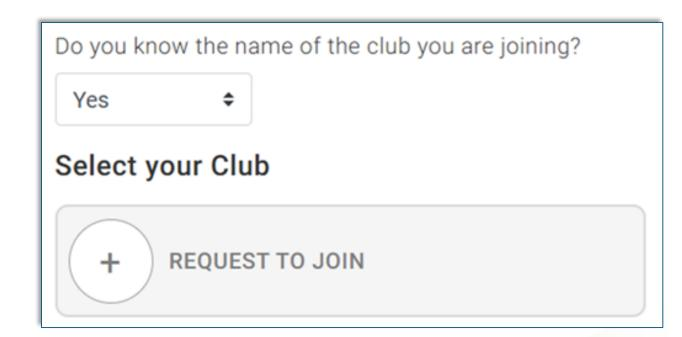


Choose a club

• Answer 'Yes' or 'No' to 'Do you know the name of the club you are joining?'

 If you know your club's name, click 'Request to Join'

• If you select '**No**' we will contact you, when you have completed your volunteer application



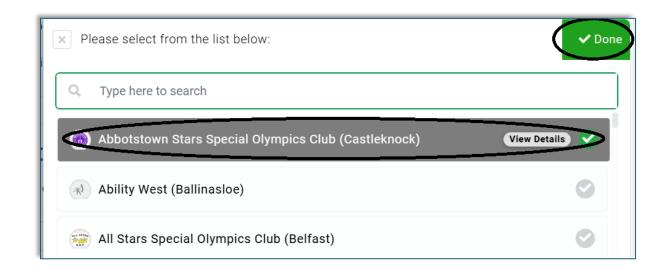


Select your club

Search or scroll to find your club

Click to select your club's name

• Click '**Done**' in the top right corner

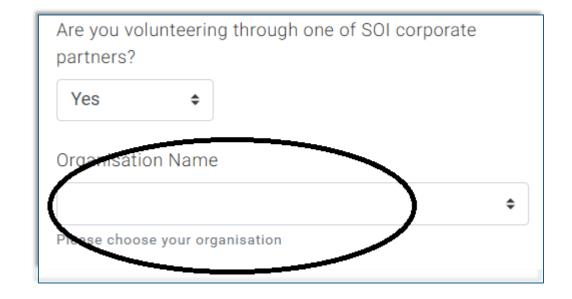




Corporate Volunteer

• Choose 'Yes' or 'No' under 'Are you volunteering through one of SOI corporate partners?"

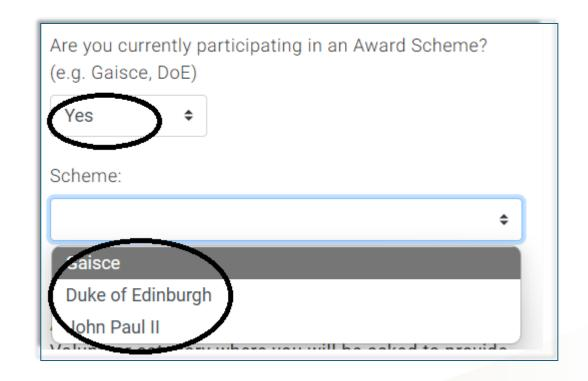
• If you choose '**Yes**', please choose your 'Organisation Name'





Award Scheme

• If you are volunteering as part of an award scheme, choose the scheme





• Click 'Sign Up'

Note!

After you click "Sign Up", please select Applicant
Volunteer category where you will be asked to provide
the rest of required information to continue your
Volunteer Application process.

You will also receive an email asking you to confirm your email address and containing instructions should you require support with the registration process

Special Olympics Ireland is a sports organisation for people with an intellectual disability from the age of 4 years old.

Intellectual disability means a significantly reduced ability to understand new or complex information and to learn and apply new skills (impaired intelligence). This results in a reduced ability to cope independently (impaired social functioning), and begins before adulthood, typically before the age of 18, with a lasting effect on development.

By clicking on Sign Up you agree to JustGo's

Terms and Conditions of Use

To learn more about how JustGo protects your personal data please also read our Privacy Policy

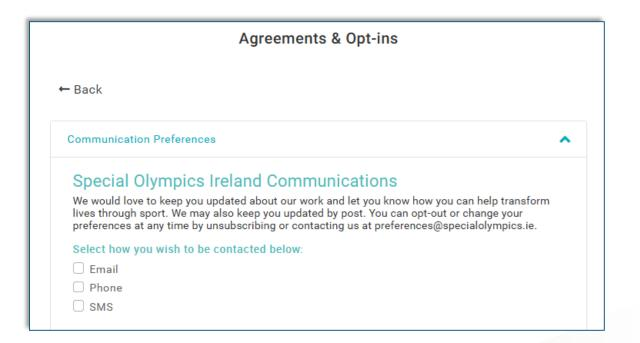
Sign Up



Communication Preferences

 Select how we can contact you about our work

You can choose more than one method

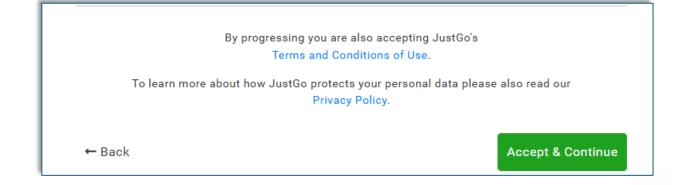




Privacy Statement

 Read our data privacy statement

• Scroll to 'Accept & Continue' at the bottom of the statement

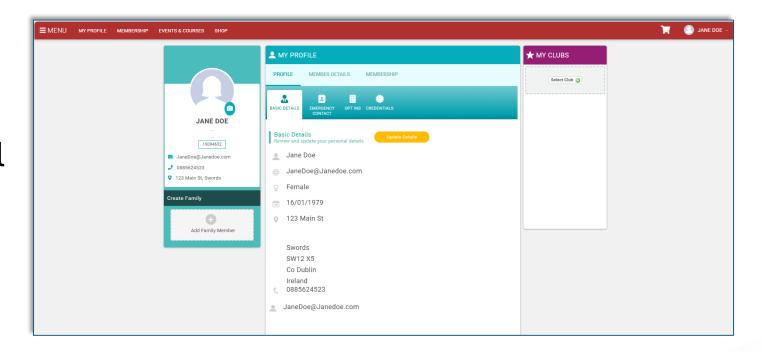




 Your profile will open onscreen

 If you selected a club it will be displayed under 'My Clubs'

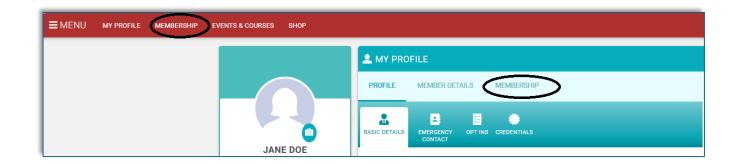
Note: by default a region will added to your profile





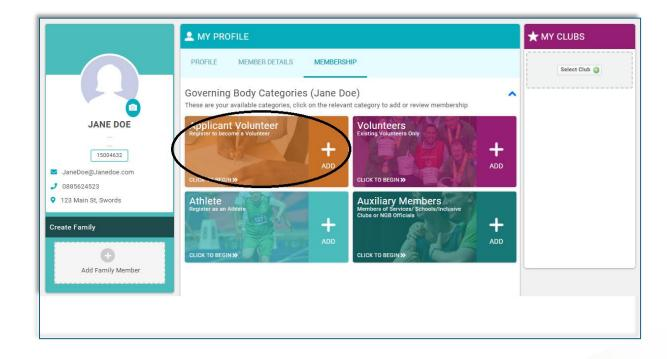
Complete Applicant Volunteer application

• Click 'Membership' either on the red bar at the top of the screen or under 'My Profile'





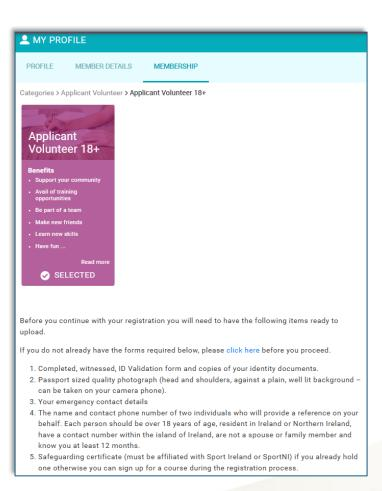
Click 'Applicant Volunteer'





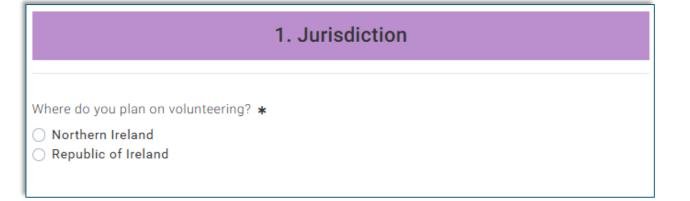
Ensure you have gathered all information listed

Scroll down to continue



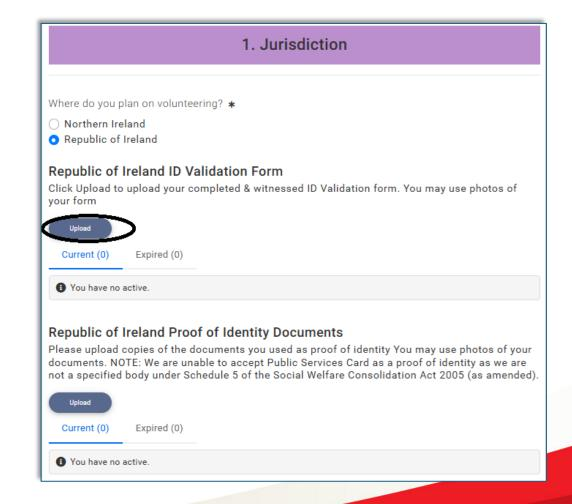


• Click '*Republic of Ireland*' to choose the jurisdiction where you plan on volunteering





 Click 'Upload' to submit your completed and witnessed 'Republic of Ireland ID Validation Form'

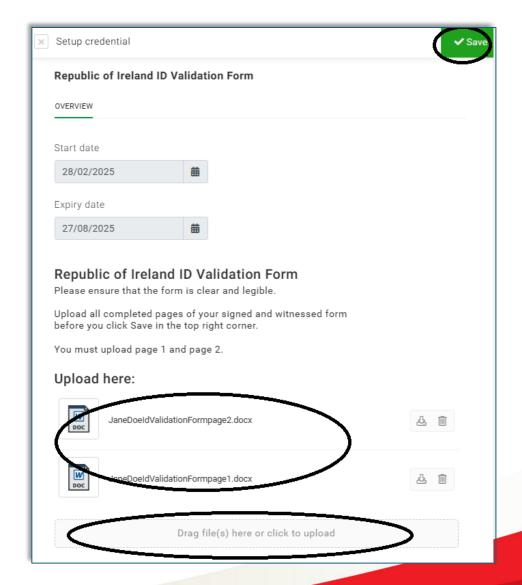




 Click the grey box displaying 'Drag file(s) here or click to upload' to submit your Republic of Ireland ID Validation form

 Ensure you submit pages 1 and 2 as they are required by the National Vetting Bureau

 Click 'Save' in the top right corner

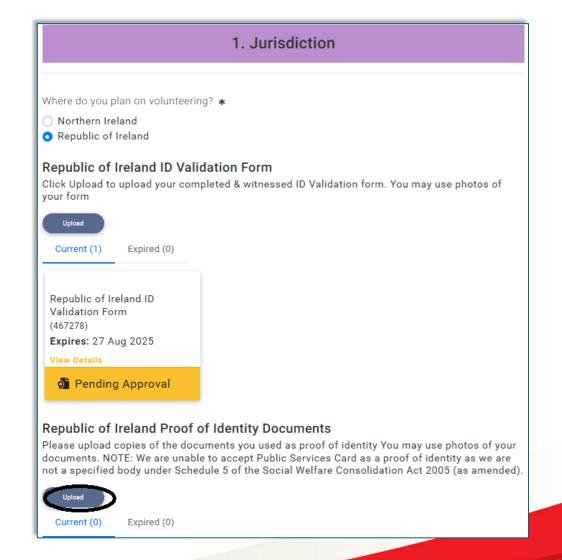




 Your 'Republic of Ireland ID Validation form' credential is displayed Pending Approval

 When your application is submitted, we will process all Pending Credentials

 Click 'Upload' to upload your 'Republic of Ireland Proof of Identity Documents'

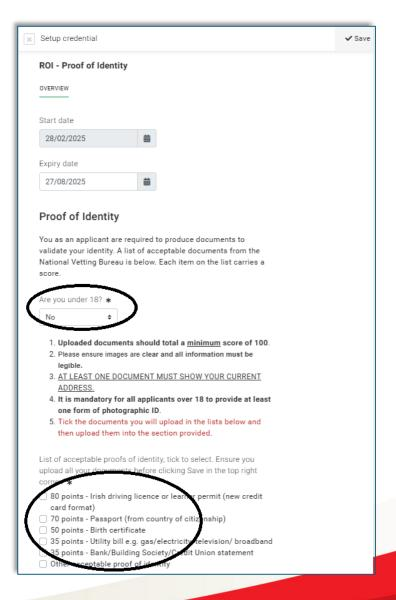




 Click 'No' under "Are you under 18?'

Tick the documents you will submit

- The documents submitted must:
 - Total 100 points
 - At least one must provide photographic ID
 - At least one must show your current address

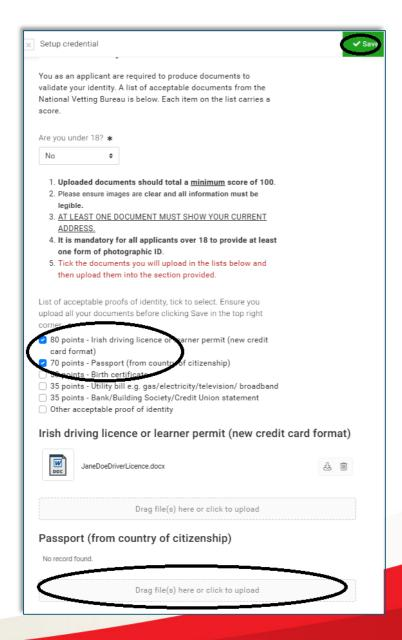




 Click on the grey box displaying 'Drag file(s) here or click to upload' to submit your identity documents

Upload all required documents

 Click 'Save' in the top right corner

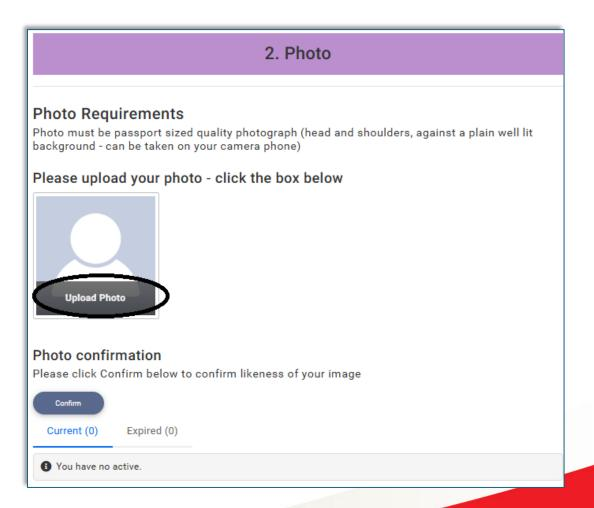




Photo

- Click 'Upload Photo' to submit your photo for your Membership pass (Digital Pass)
 - Hover over the photo to see 'Upload Photo'

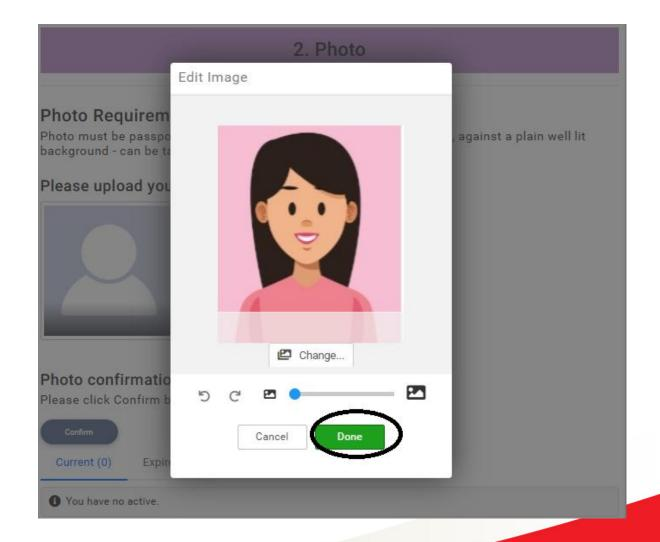
- Your photo must be:
 - Passport style
 - Head and Shoulders
 - Against a plain well lit background





Drag the photo to centre it

- You can manipulate the photo by:
 - Rotation
 - Zoom
- Click '**Done**' when you photo meets requirements





 Click to 'Confirm' the photo you uploaded is an accurate image of you

2. Photo

Photo Requirements

Photo must be passport sized quality photograph (head and shoulders, against a plain well lit background - can be taken on your camera phone)

Please upload your photo - click the box below



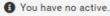
Photo confirmation

Please click Confirm below to confirm likeness of your image



Current (0)

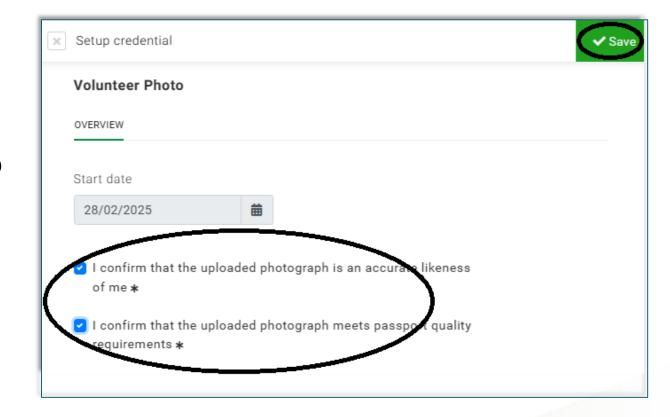
Expired (0)





• Tick to:

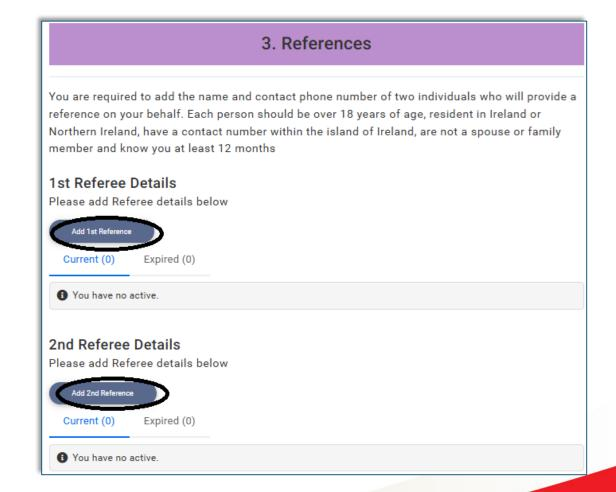
- Confirm the photo uploaded is an accurate likeness of you
- Confirm that the uploaded photo meets passport quality requirements
- Click 'Save' in the top right corner





References

- You must submit the contact details of two referees, who:
 - Are over 18 years of age
 - Are not a spouse or family member
 - Reside in Ireland or Northern Ireland
 - Have a contact number on the island of Ireland
 - Know you at least 12 months
- Click 'Add 1st Reference' then click 'Add 2nd Reference' to submit details

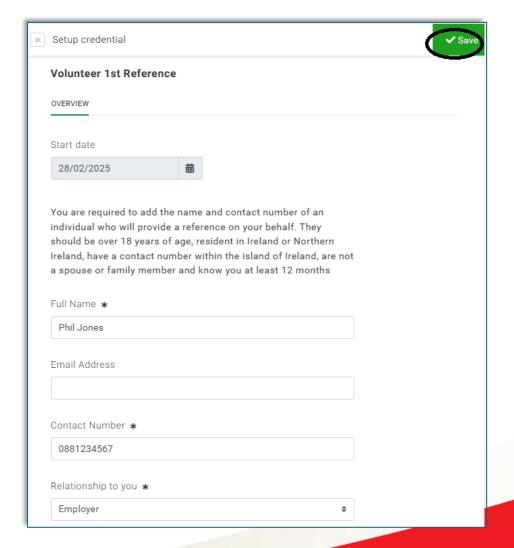




Enter referee contact details

 Click 'Save' in the top right corner

Repeat for Volunteer 2nd
 Reference





Emergency Contact

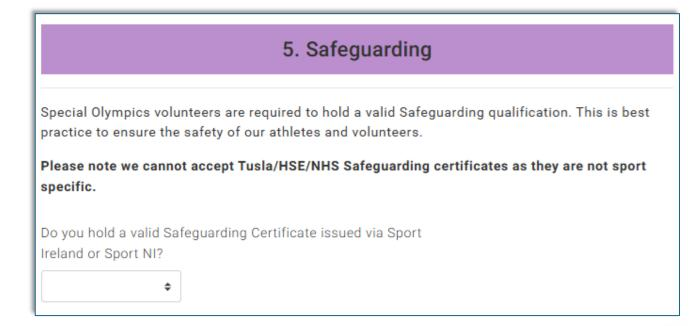
Enter your emergency contact details





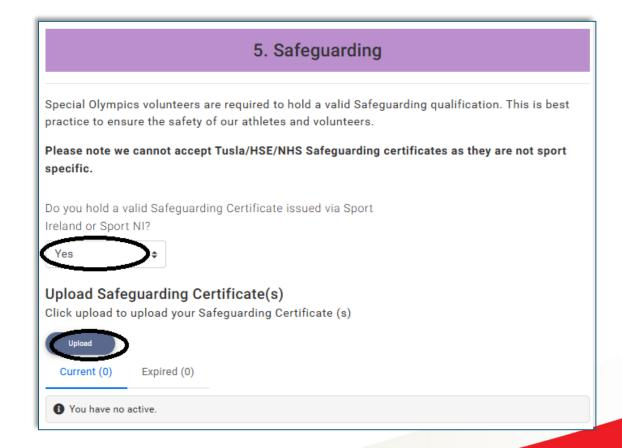
Safeguarding

- All SOI volunteers must hold a valid Sport Ireland or Sport Northen Ireland Safeguarding 1 qualification
- If you have an existing Safeguarding certificate answer
 'Yes' to submit the certificate
- If you do not have a Safeguarding certificate answer 'No', you will be given an opportunity to sign up for a course after you submit your volunteer application



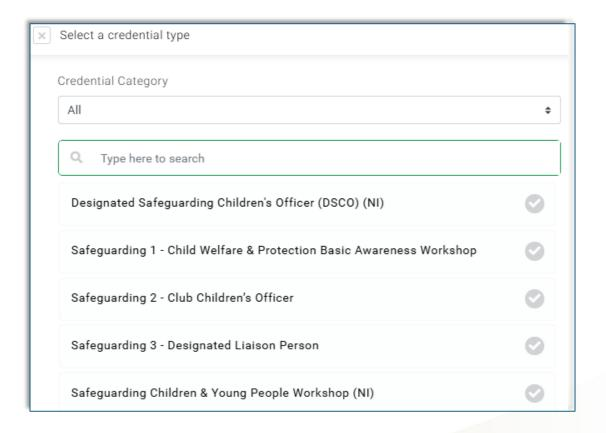


 Click 'Upload' to submit your Safeguarding certificate



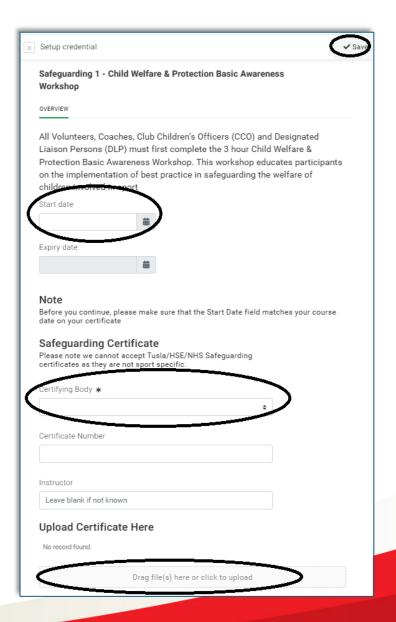


 Click to select the certification you wish to submit





- Enter the date of your course as the 'Start Date'
 - The expiry date of your certificate will fill automatically
- Complete required fields
- Ensure all information on your certificate is clearly visible in the photo submitted
- Click 'Save' in the top right corner





If you hold a Sports
 Qualification in any SOI sport,
 select 'Yes'

Click 'Add' to submit your qualification

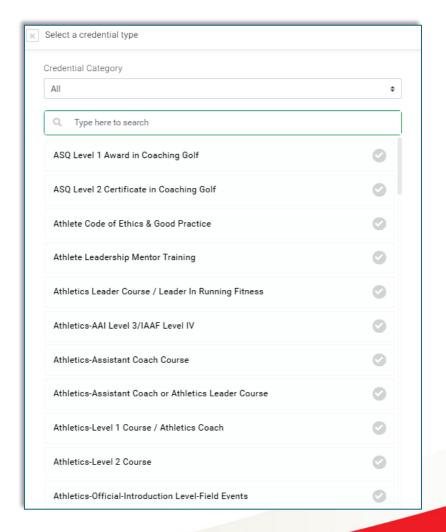




Click to select the relevant qualification

 You can filter using Credential Category if you wish

 You may need to scroll to see all qualifications

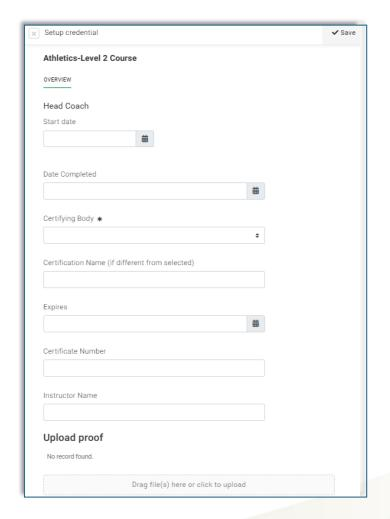




Enter all required details

Submit proof of your qualification

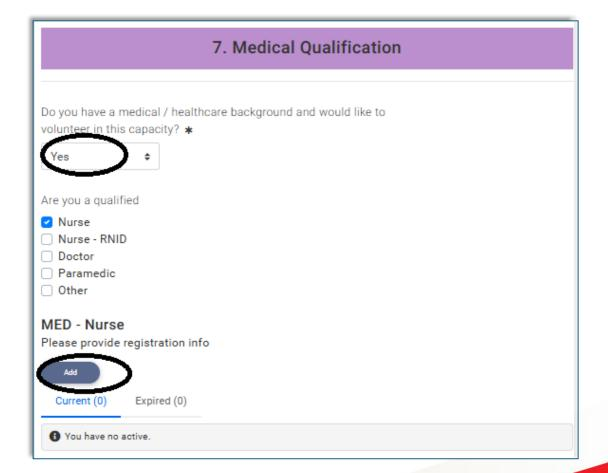
• Click 'Save' in the top right corner





 Enter your medical qualification, if you hold a medical qualification and wish to volunteer in a medical capacity

Click 'Add' to submit your registration information






• Click 'Agree' to read and agree to SOI's Volunteer Agreement





- Click to confirm you have read and understood the volunteer agreement
- Click the link to read the 'SOI
 Code of Conduct'
- Confirm that you have read and agree to abide by the code of conduct
- Click 'Save' in the top right corner





 Click 'Add' to advise us regarding the use of your likeness

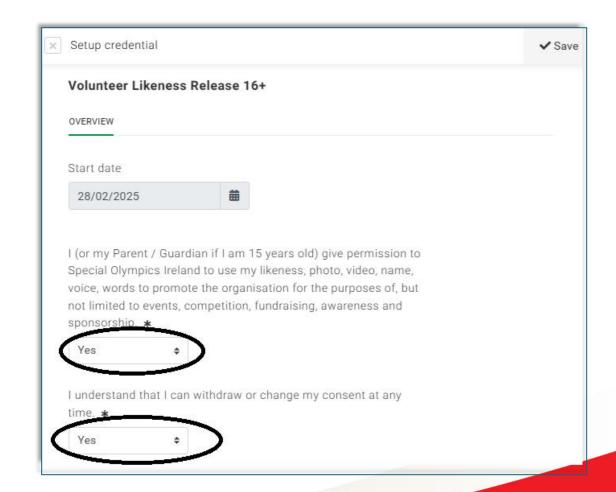




 Answer 'Yes' or 'No' to indicate your preference on SOI use of your likeness

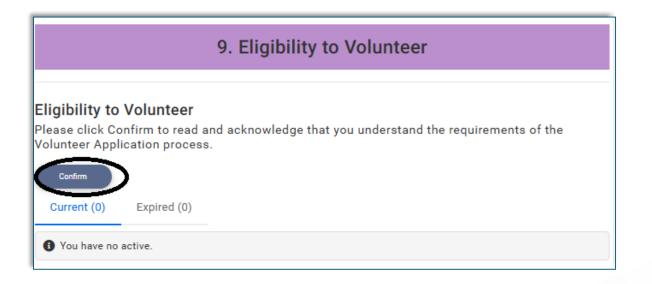
 Answer 'Yes' or 'No' to indicate you understand that you can withdraw or change your consent at any time

 Click 'Save' in the top right corner





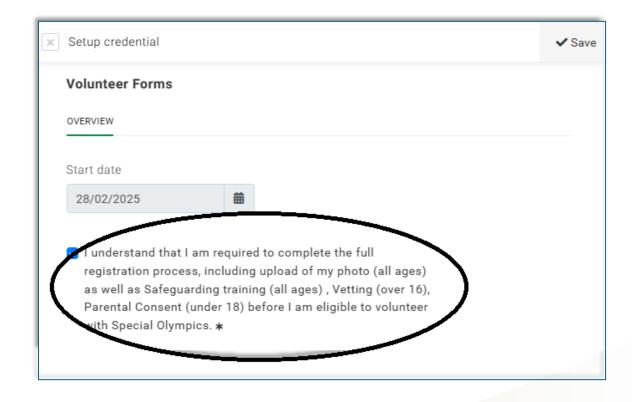
 Click 'Confirm' to acknowledge that you understand the requirements of the Volunteer Application Process





 Tick to confirm you understand that you must complete the full registration process prior to attending any SOI Club or Event

• Click 'Save' in the top right corner





Finish & Submit application

- Click 'Finish' to submit your application
- Ensure you complete the 'checkout' process
 - There is no charge
- If you do not complete the 'Checkout' process your application will not be submitted for processing

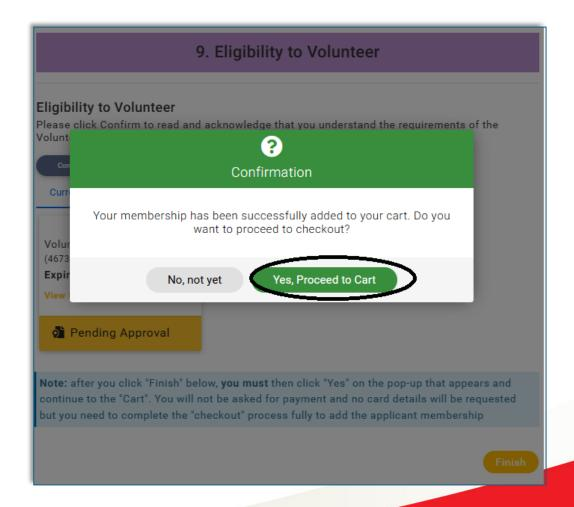
Note: after you click "Finish" below, **you must** then click "Yes" on the pop-up that appears and continue to the "Cart". You will not be asked for payment and no card details will be requested but you need to complete the "checkout" process fully to add the applicant membership





Checkout

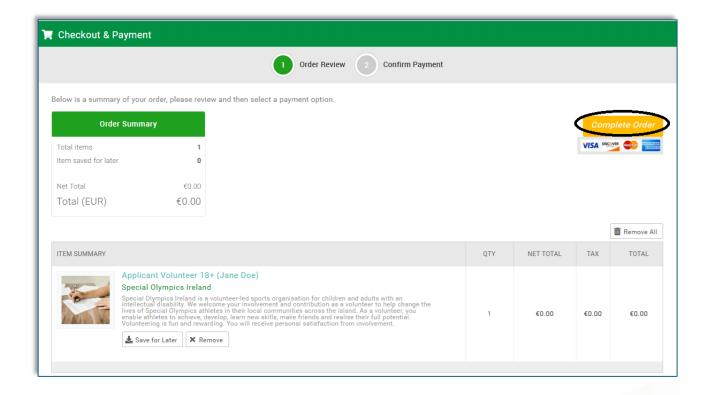
Click 'Yes, Proceed to Cart'





• Click 'Complete Order'

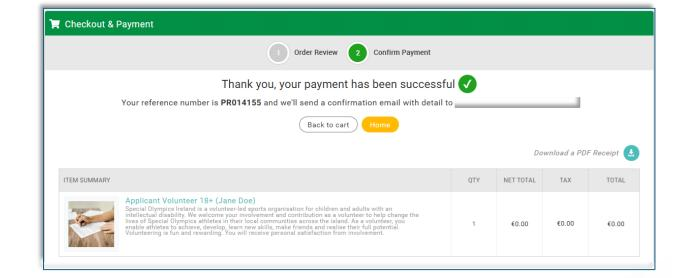
There is no charge involved





 You will receive an onscreen Payment is successful message

You will also receive an email with the subject 'Special Olympics Ireland Membership Confirmation'





Next steps

- The Volunteer department will begin to process your application
- If all your documents are in order you will receive an email from the National Vetting Bureau asking you to complete vetting
- If your documents are not in order, we will be in contact with further instructions
- If you do not have a Safeguarding qualification, you will be contacted with steps on signing up to a course
- If you have any questions, please contact volunteers@specialolympics.ie